
Azaan International School

Azaan international School								
Grade: V	Woi	Worksheet		Subject: Social Science				
Name:		Date:	Roll No:	: Sec:				
	Chapter 3:	Structure of the Eart	h					
I. Fill in the blanks	s:							
1. The surface of the	ne earth is made of	percentage land	I and p	percentage water.				
2	is the largest cou	intry in the world.						
3	is the smallest c	ountry in the world.						
4. As we go deepe	r inside the Earth, the tem	perature keeps on		·				
5	_ occur due to heavy rain	fall.						
6.	in South Americ	a is one of the highest	active volcano	es in the world.				

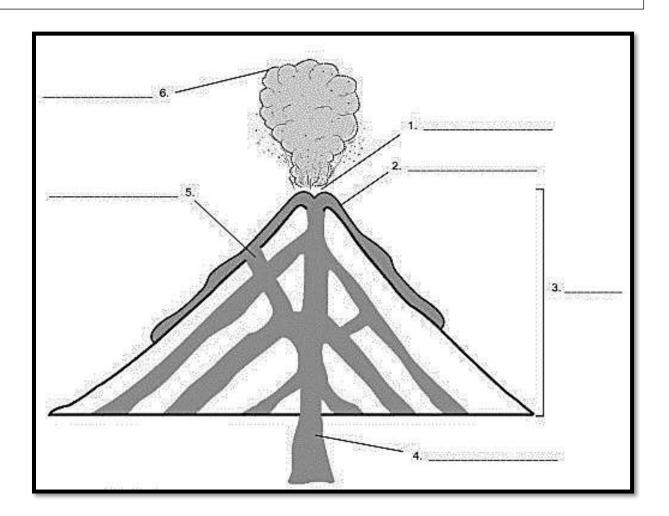
II. Describe the disaster in 6 to 7 lines using the hints given below:

- Name the type of disaster
- How does it happen?
- What precautions would you take during such disaster?



III. Label the parts of volcano with the help of the help box given below:

Magma lava vent Crater cone dust, ash and rock




IV. State True or False:

4	The place where ear	المسايم ما مناميني مالا			- L - C
1	I NE NIACE WINERE EAR	Thallake healing	neiow the Earth's	E CHITACE IC CAILE	a Enicenter
	The place which car	triquane begins,	DOIOW LITE LAILITS	Surface is calle	

()

- 2. Semiology is the study of earthquakes. ()
- 3. The point on the Earth's surface just above the focus is called Epicenter. (
- 4. In India Himalayan Region are more prone to earthquake. ()
- 5. We should not use lift during or immediately after an earthquake. ()

V. Look at the picture and answer the following questions:



- 1. Which natural disaster is shown in the picture?
- 2. How does it occur?
- 3. How does it affect the lives of the people?
- 4. How would you help the people affected by such disaster?
- 5. What precaution you would take?
- 6. Which parts of India are more prone to this disaster?

* * * * *